

The Mekong River Commission Strategic Phases and Future Challenges

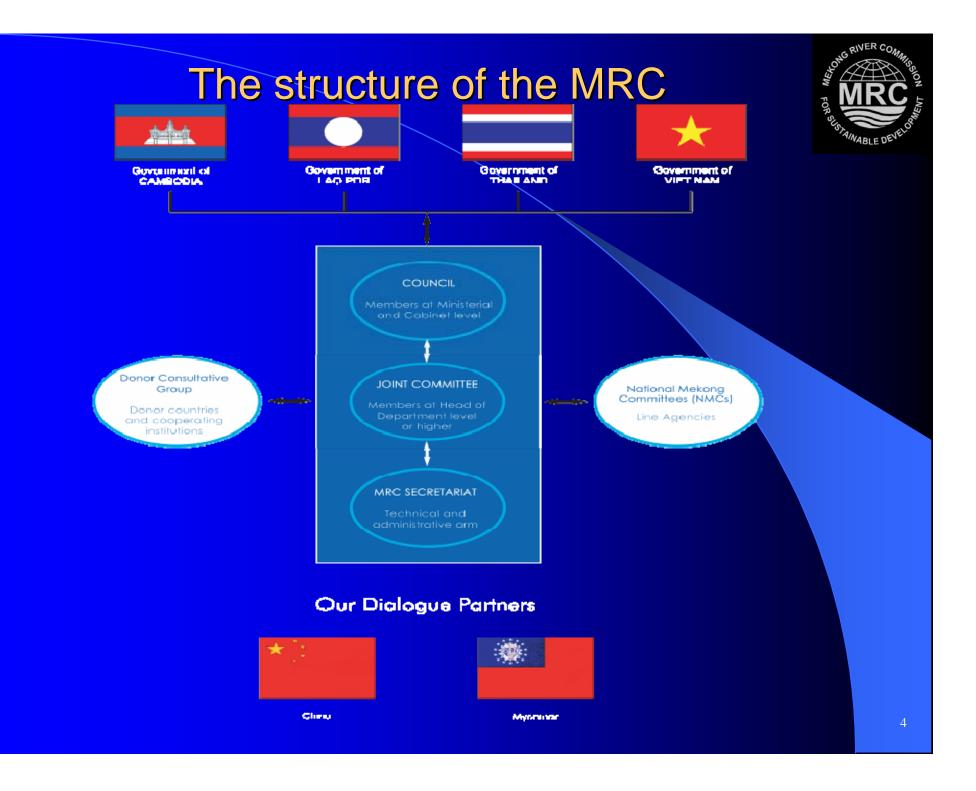


Content

- I. MRC Structure, Agreement, & Profile
- II. The MRC Strategic Planning Cycles
- III. Future Challenges and Opportunites



I. MRC Structure, Agreement and Profile





What is MRC's mission ?



MEEONG RIVER COMMISSION



Profile: Functions and role international knowledge-based RBO

Promoting cooperation

Trans-boundary Trans-sectoral IWRM approach

Promoting environmental protection

Monitoring and reporting Harmonized rules and procedures Awareness

Leadership for sustainable development

Joint planning Analysis of development options and their implications Co-ordination and promotion

Common knowledge base

Hydro-meteorological network GIS and Decision Support Tools Data exchange, harmonization, integration and dissemination



II. MRC Strategic Planning Cycle



MRC Strategy 2001 - 2005 From Projects to Programmes





MRC Strategy 2001 - 2005

Mission: To promote and coordinate sustainable management and development of water and related resources






The MRC Profile 2005

Emphasis on:

- Rules and Procedures for Water Utilization
- Environment:





The MRC Strategy 2006-2010



Meeting the needs, keeping the balance



Strategic Plan 2006 - 2010



Our Vision

An economically prosperous, socially just and environmentally sound Mekong River Basin

Contributing to the UN Millenium Development Goals

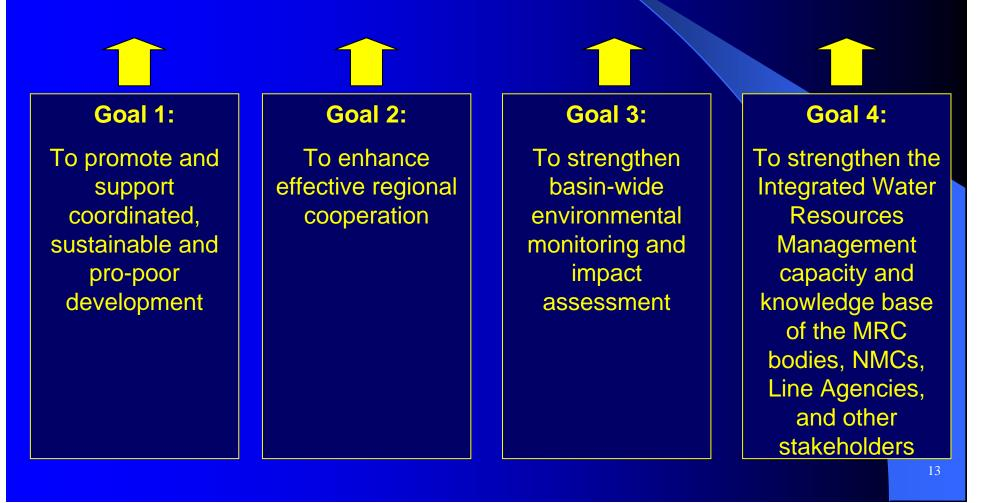
Eradicate extreme poverty and hunger Ensure environmental sustainability

MRC SP Goal: More Effective Use of the Mekong's Water and Related Resources to Alleviate Poverty while Protecting the Environment



MRC Strategy 2006 - 2010

Goal: Water use for poverty alleviation while protecting the environment





The MRC Profile 2008

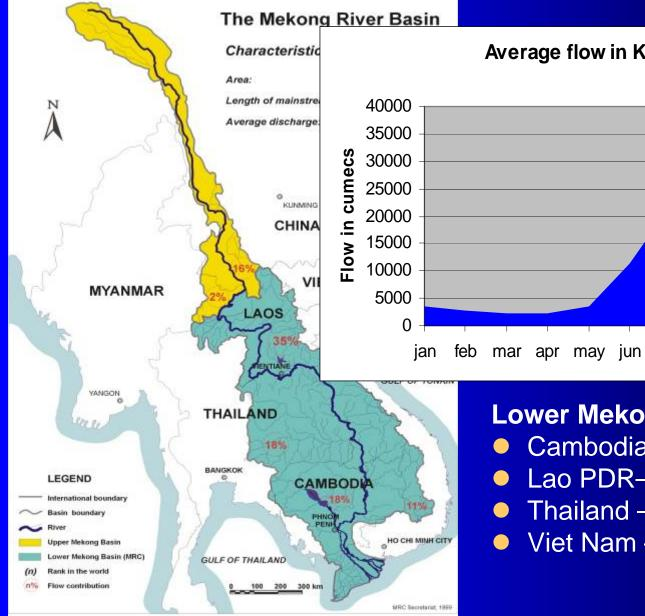
Emphasis on:

- Implementation of Rules and Procedures
- Water use for sustainable development & poverty alleviation

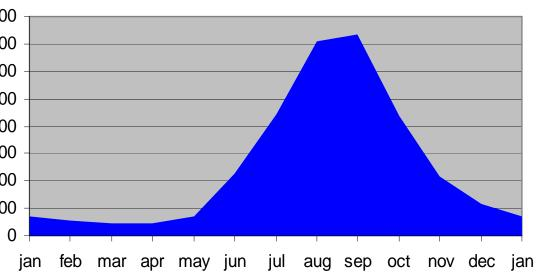


III. Future Challenges & Opportunities





Average flow in Kratie 1960-2004

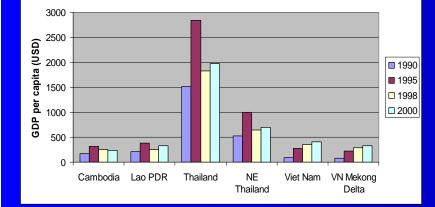


Lower Mekong (82%)

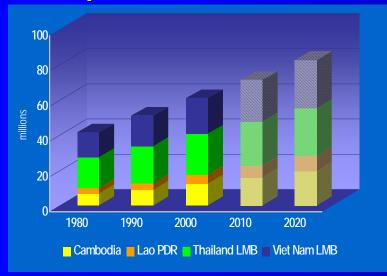
- Cambodia 18%
- Lao PDR- 35%
- Thailand 18%
- Viet Nam 11%

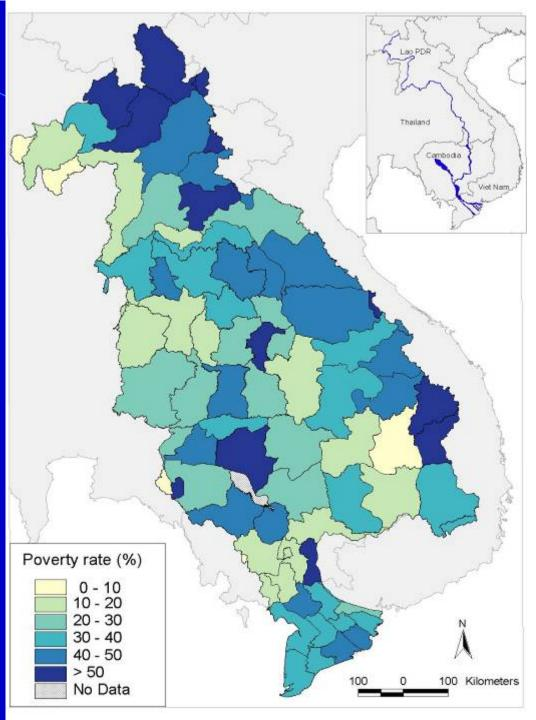


GDP per capita



Population increase



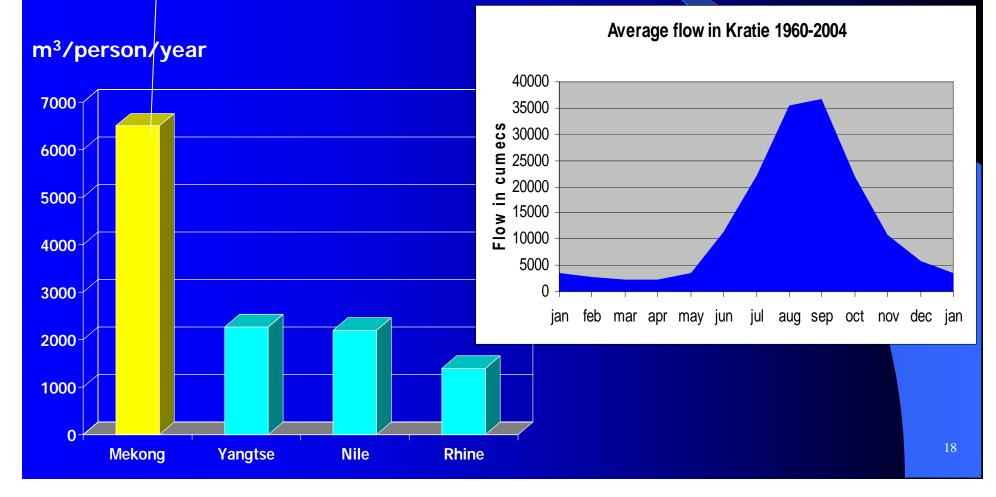


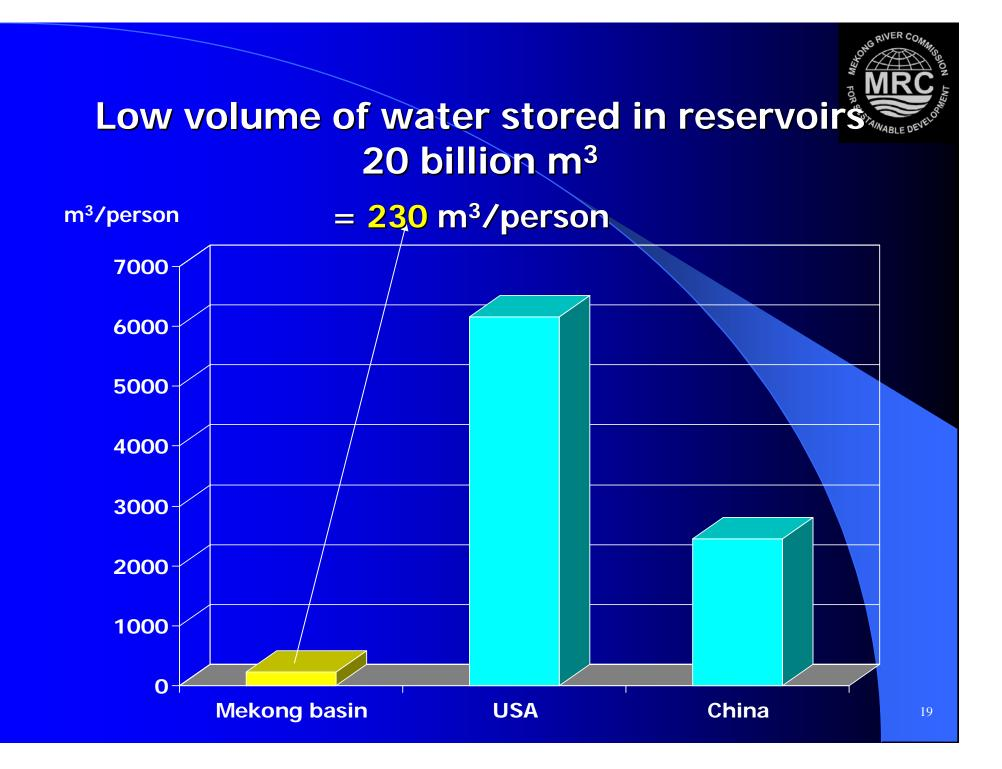
Large volume of water flowing in the river = 475 km³/year



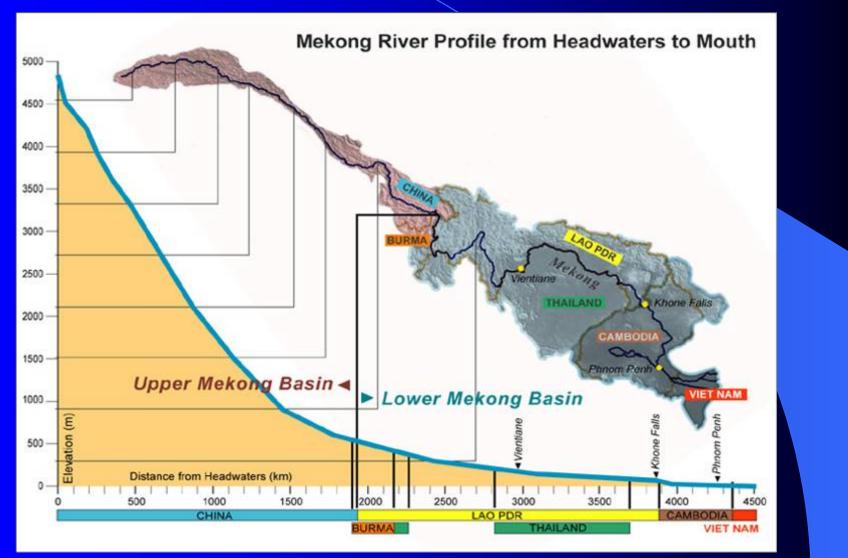
= 6,500 m³/person/year

High seasonal variability











Water Resources – Present Use



- Mekong Fisheries: 2-3 mio tonnes / year (2% of global capture)
- Value > US\$ 2,000 million
- 49 82% of animal protein in LMB from aquatic food



The key: cooperation and joint planning



MEKONG RIVER COMMISSION



Thank you

www.mrcmekong.org